HMIS Exit Destination Report - Bridging The Gap CoC (HI-500) Unduplicated Clients Over SO, ES, TH, RRH, PSH, HP Project Types October 2024

Permanent Housing & No Data Exit Rates - Aggregate & By Island - Last 12 Months

Bridging The Gap (BTG)

	Nov-23	Dec-23	Jan-24	Feb-24	Mar-24	Apr-24	May-24	Jun-24	Jul-24	Aug-24	Sep-24	Oct-24
# of Exits: PH	197	206	191	190	153	143	153	114	69	128	80	122
# of Exits: No Data	15	15	40	14	9	3	8	8	6	16	6	3
Total Exits	291	305	353	297	256	249	259	192	175	262	140	203
PH Exit Rate	68%	68%	54%	64%	60%	57%	59%	59%	39%	49%	57%	60%
No Data Exit Rate	5%	5%	11%	5%	4%	1%	3%	4%	3%	6%	4%	1%

Hawai`i Island

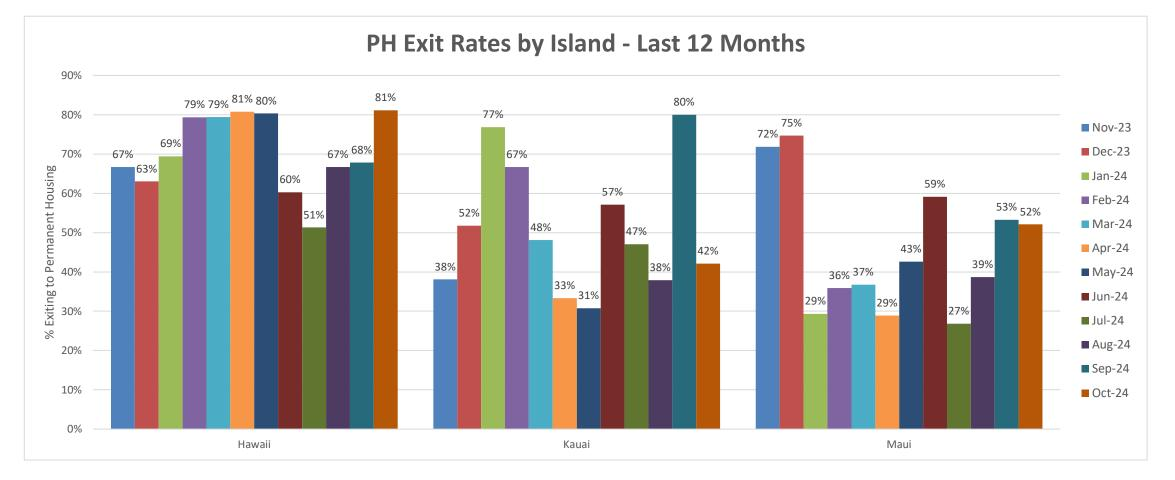
	Nov-23	Dec-23	Jan-24	Feb-24	Mar-24	Apr-24	May-24	Jun-24	Jul-24	Aug-24	Sep-24	Oct-24
# of Exits: PH	64	46	84	127	104	109	94	47	39	64	19	56
# of Exits: No Data	5	3	1	2	1	0	1	3	1	6	0	1
Total Exits	96	73	121	160	131	135	117	78	76	96	28	69
PH Exit Rate	67%	63%	69%	79%	79%	81%	80%	60%	51%	67%	68%	81%
No Data Exit Rate	5%	4%	1%	1%	1%	0%	1%	4%	1%	6%	0%	1%

Kaua`i

	Nov-23	Dec-23	Jan-24	Feb-24	Mar-24	Apr-24	May-24	Jun-24	Jul-24	Aug-24	Sep-24	Oct-24
# of Exits: PH	8	30	63	30	13	8	4	12	8	11	4	16
# of Exits: No Data	3	3	12	2	0	0	0	0	0	4	0	1
Total Exits	21	58	82	45	27	24	13	21	17	29	5	38
PH Exit Rate	38%	52%	77%	67%	48%	33%	31%	57%	47%	38%	80%	42%
No Data Exit Rate	14%	5%	15%	4%	0%	0%	0%	0%	0%	14%	0%	3%

Maui

	Nov-23	Dec-23	Jan-24	Feb-24	Mar-24	Apr-24	May-24	Jun-24	Jul-24	Aug-24	Sep-24	Oct-24
# of Exits: PH	125	130	44	33	36	26	55	55	22	53	57	50
# of Exits: No Data	7	9	27	10	8	3	7	5	5	6	6	1
Total Exits	174	174	150	92	98	90	129	93	82	137	107	96
PH Exit Rate	72%	75%	29%	36%	37%	29%	43%	59%	27%	39%	53%	52%
No Data Exit Rate	4%	5%	18%	11%	8%	3%	5%	5%	6%	4%	6%	1%



PH and No Data Exits by County & Project Type

	PH Exits	No Data Exits	Total Exits	% to PH	% No Data
Hawaii	56	1	69	81%	1%
Emergency Shelter - Entry Exit	16		22	73%	0%
Homelessness Prevention	14		14	100%	0%
PH - Permanent Supportive Housing (disability required for entry)			1	0%	0%
PH - Rapid Re-Housing	20		24	83%	0%
Street Outreach	5	1	7	71%	14%
Transitional Housing (TH)	1		1	100%	0%
Kauai	16	1	38	42%	3%
Emergency Shelter - Entry Exit	1		1	100%	0%
Homelessness Prevention	2		2	100%	0%
PH - Rapid Re-Housing	10		10	100%	0%
Street Outreach	3	1	25	12%	4%
Maui	50	1	96	52%	1%
Emergency Shelter - Entry Exit	21		44	48%	0%
PH - Permanent Supportive Housing (disability required for entry)	2	1	4	50%	25%
PH - Rapid Re-Housing	15		16	94%	0%
Street Outreach	12		32	38%	0%
Grand Total	122	3	203	60%	1%

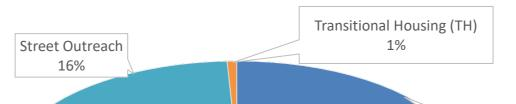
Auto-Exits by Organization & Street Outreach Project

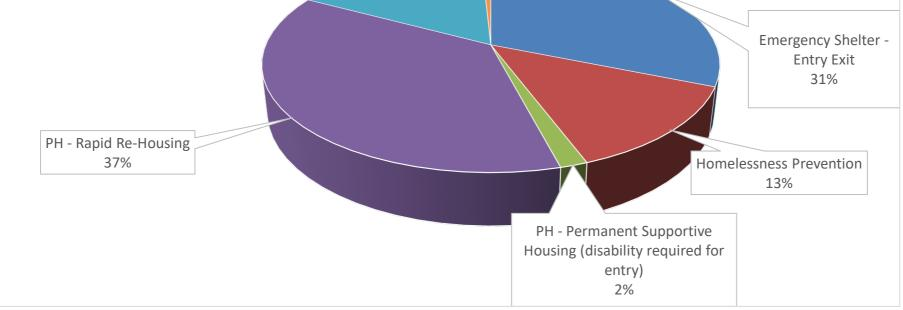
	Auto-Exits	Engaged Auto-Exits	Total SO Exits	% Auto Exited
Family Life Center	1	1	56	2%
FLC - ARPA Kauai County Street Outreach			9	0%
FLC - HPO Kauai Street Outreach	1	1	16	6%
FLC - HPO Maui Regions 1, 2, 3, 6 - Street Outreach			17	0%
FLC - HPO Maui Regions 4, 5 - Street Outreach			10	0%
FLC - Molokai Street Outreach (County Funded)			2	0%
FLC - Special NOFO Maui Street Outreach			2	0%
HOPE Services Hawaii, Inc.	1	1	7	14%
HOPE - HPO Hawaii Regions 1, 8, 9, 10 - Street Outreach	1	1	1	100%
HOPE - HPO Hawaii Regions 2, 3, 4, 5, 6, 7 - Street Outreach			1	0%
HOPE - Special NOFO Hawaii Street Outreach			5	0%
Mental Health Kokua			1	0%
MHK - PATH Maui County Street Outreach Program			1	0%
Grand Total	2	2	64	3%

PH Exits Compared to Total Exits by Project Type

	PH Exits	% of PH Exits	Total Exits	% to PH
Emergency Shelter - Entry Exit	38	31%	67	57%
Homelessness Prevention	16	13%	16	100%
PH - Permanent Supportive Housing (disability required for entry)	2	2%	5	40%
PH - Rapid Re-Housing	45	37%	50	90%
Street Outreach	20	16%	64	31%
Transitional Housing (TH)	1	1%	1	100%
Grand Total	122	100%	203	60%







Exits Grouped by Destination Type - County & Project Type

	Unsheltered	Emergency	Transitional	Institutional	Permanent	Other	No Data	Deceased	Grand Total	% to PH
Hawaii	7			5	56		1		69	81%
Emergency Shelter - Entry Exit	5			1	16				22	73%
Homelessness Prevention					14				14	100%
PH - Permanent Supportive Housing (disability required for entry)	1								1	0%
PH - Rapid Re-Housing				4	20				24	83%
Street Outreach	1				5		1		7	71%
Transitional Housing (TH)					1				1	100%
Каџај	18		3		16		1		38	42%
Emergency Shelter - Entry Exit					1				1	100%
Homelessness Prevention					2				2	100%
PH - Rapid Re-Housing					10				10	100%
Street Outreach	18		3		3		1		25	12%
Maui	23	2	11	7	50	1	1	1	96	52%
Emergency Shelter - Entry Exit	9	1	7	5	21			1	44	48%
PH - Permanent Supportive Housing (disability required for entry)					2	1	1		4	50%
PH - Rapid Re-Housing	1				15				16	94%
Street Outreach	13	1	4	2	12				32	38%
Grand Total	48	2	14	12	122	1	3	1	203	60%

Exits Grouped by Destination Type - Organization & Project

	Unsheltered	Emergency	Transitional	Institutional	Permanent	Other	No Data	Deceased	Grand Total	% to PH
Catholic Charities Hawaii					2				2	100%
CCH - HPO SHEG NI Rapid Rehousing					2				2	100%
Family Life Center	32	1	6	2	43		1		85	51%
FLC - ARPA Kauai County Street Outreach	8				1				9	11%
FLC - County RAP Rapid Re-housing					4				4	100%
FLC - Day 1 Kauai Rapid Rehousing					3				3	100%
FLC - ESG Kauai Rapid Re-housing					2				2	100%
FLC - HPO HPP Kauai Homelessness Prevention					2				2	100%
FLC - HPO HPP Kauai Rapid Re-housing					5				5	100%
FLC - HPO Kauai Street Outreach	10		3		2		1		16	13%
FLC - HPO Maui Regions 1, 2, 3, 6 - Street Outreach	9		3	2	3				17	18%
FLC - HPO Maui Regions 4, 5 - Street Outreach	1	1			8				10	80%
FLC - HPO NI Housing First					1				1	100%
FLC - HPO RRH Rapid Re-Housing	1				10				11	91%
FLC - Molokai Street Outreach (County Funded)	1				1				2	50%
FLC - Ohana One PSH CoC Program					1				1	100%
FLC - Special NOFO Maui Street Outreach	2								2	0%
Hawaii Island Home for Recovery					1				1	100%
HIHR - HPO Transitional Housing					1				1	100%
HOPE Services Hawaii, Inc.	7			5	40		1		53	75%
HOPE - Hale Kulike CoC Program PSH	1								1	0%
HOPE - Hawaii County Hale Maluhia ES	2								2	0%
HOPE - HPO East Hawaii Emergency Shelter (Hale Maluhia)				1	1				2	50%
HOPE - HPO Hawaii Regions 1, 8, 9, 10 - Street Outreach							1		1	0%
HOPE - HPO Hawaii Regions 2, 3, 4, 5, 6, 7 - Street Outreach	1								1	0%
HOPE - HPO HPP Rapid Re-housing				3	8				11	73%
HOPE - HPO Kiheipua	1				1				2	50%
HOPE - HPO RRH Homeless Prevention					14				14	100%
HOPE - HPO RRH Rapid Re-Housing				1	8				9	89%
HOPE - HPO West Hawaii Emergency Housing Facility (WHEHF)	1				1				2	50%
HOPE - Keolahou Emergency Shelter	1								1	0%
HOPE - New Start RRH					2				2	100%
HOPE - Special NOFO Hawaii Street Outreach					5				5	100%
Ka Hale A Ke Ola, Inc	5	1	6	3	19				34	56%
KHAKO - HPO Central ES Dorm	2	-	1		15				34	0%
KHAKO - HPO Central ES Units	1		5		19				25	76%
KHAKO - Maui Memorial Medical Respite Beds	2	1		3					6	0%
Kauai Economic Opportunity		-			1				1	100%
KEO - HPO Mana'olana Emergency					1				1	100%
Mental Health Kokua			1						1	0%
MHK - PATH Maui County Street Outreach Program			1						1	0%
Neighborhood Place of Puna			T		11				11	100%
NPP - HPO Family Assessment Center at Hale Iki					11				11	100%
Project Vision Hawaii	1		1	2	2			1	10	
PVH - Pu`uhonua O Nene (DHS Funded)	4		1	2	2			1	10	
Steadfast Housing Development Corporation	4		1	2	2	1	1		10	20%
						1			2	0%
SHDC - Eha S+C (Maui) USVETS					-				2	• • •
					3				3	100%
USVETS - BP Kona HOPTEL Program					2				2	100%
USVETS - SSVF Priority 1 Maui Rapid Re-housing		~		4.2	1	-	-	-		100%
Grand Total	48	2	14	12	122	1	3	1	203	60%